

© 2022 The Author(s) JoGH © 2022 ISoGH Cite as: He Q, Abdureyim M, He Z, Ma X, Huang M, Zhang T, Qi X, Hee J, Tang K. Factors Associated with Age-Specific Maternal Health-Seeking Behaviours Among Women: A Multiple Indicator Cluster Survey-based Study in 10 African Countries. J Glob Health 2022;12:04095.

Factors associated with age-specific maternal health-seeking behaviours among women: A Multiple Indicator Cluster Survey-based study in 10 African countries

Qiwei He^{1,2,3}[®], Marhaba Abdureyim⁴[®], Ziwei He¹[®], Xuemei Ma⁵[®], Miaojia Huang⁶[®], Tiange Zhang⁷[®], Xinran Qi⁸[®], Jiayi Hee¹[®], Kun Tang^{1,2}[®]

¹Vanke School of Public Health, Tsinghua University, Beijing, P.R. China

²Institute for Healthy China, Tsinghua University, Beijing, P.R. China ³School of Medicine, Tsinghua University, Beijing, P.R. China ⁴Institute for Hospital Management, Tsinghua University, Shenzhen, P.R. China

⁵Institute of Psychiatry, Psychology and Neuroscience, King's College London, London, United Kingdom ⁶UWA Business School, The University of Western Australia, Perth, Australia ⁷School of Nursing and Rehabilitation, Shandong University, Jinan, P.R. China

⁸Department of Epidemiology, Johns Hopkins Bloomberg School of Public Health, Baltimore, United States

Correspondence to:

Kun Tang, M.B.B.S., M.Sc., D.Phil. Vanke School of Public Health Tsinghua University Beijing, P.R. China tangk@mail.tsinghua.edu.cn **Background** Maternal health-seeking behaviours (MHSB) are crucial for maintaining maternal health and reducing the maternal mortality ratio (MMR). However, little is known about age-specific MHSB in African countries. This study aims to examine the association between composite indicators of maternal characteristics, household conditions, and socioeconomic factors with MHSB among women from different childbearing age groups in 10 African countries.

Methods Based on the responses of 77 303 women and 68 391 households in 10 African countries to a nationally-representative round of the Multiple Indicator Cluster Survey (MICS6), we used age at childbearing to categorize women into groups according to their recent MHSB. In both pooled and age-specific analysis, multivariable logistic regression was applied to identify the predictors associated with MHSB. These factors were ranked with four sets of regression models.

Results This cross-sectional study found a prevalence of 27.69% (95% confidence interval (CI) = 26.93%-28.46%), 45.14% (95% CI = 44.29%-46.00%), and 28.60% (95% CI = 27.82%-29.40%) for four or more antenatal care visits (ANC4), intrapartum care (IPC), and postnatal care (PNC) service utilization, respectively. In the full sample, high household wealth ranked as the strongest determinant for all three MHSB, followed by mass media exposure for ANC4 utilization (odds ratio (OR) = 1.45; 95% CI = 1.20-1.76, P < 0.001), and higher education levels (secondary school education) for IPC and PNC utilization (IPC: OR = 1.49; 95% CI = 1.23-1.79, P < 0.001, PNC: OR = 1.39; 95% CI = 1.20-1.62, P < 0.001). However, higher maternal parity (three births and above) was associated with lower utilization of ANC4 (OR = 0.86; 95% CI = 0.76-0.96, P < 0.007), and residence in rural areas was associated with a lower IPC and PNC utilization (IPC: OR = 0.65; 95% CI = 0.54-0.79, P < 0.001, PNC: OR = 0.70; 95% CI = 0.57-0.85, P < 0.001).

Conclusions Our study provided further information on the direct and indirect factors associated with the utilization of maternal health services by women of different childbearing ages in 10 African countries. Additionally, the heterogeneous results among different childbearing age groups suggest that age-specific programmes and national policies are crucial for improving MHSB, and thus reducing MMR in Africa.

The United Nations Sustainable Development Goals (SDGs) recognize that ensuring individual health and promoting well-being is important for all people, regardless of age. Maternal health, a key part of SDG 3, is listed as its first target [1]. Recently, substantial progress has been made in reducing maternal deaths worldwide, with a 38%

The high MMR in Africa is affected by various factors, such as health expenditure, the availability and quality of maternal health services, and maternal health-seeking behaviours (MHSB) [5,6]. MHSB is defined as the utilization of maternal health services by pregnant individuals to ensure the health of themselves and their unborn children during pregnancy, childbirth, and the postpartum period [2,7]. MHSB includes antenatal care (ANC), intrapartum care (IPC), and postnatal care (PNC). There is broad agreement that improving MHSB is one of the key strategies for reducing the high MMR in African countries [8]. ANC facilitates the identification of risk factors and diagnosis of complications early in pregnancy, effectively reducing the MMR [9]. In Egypt, the MMR per 100 000 live births was reduced from 174 in 1992 to 84 in 2000 and later reduced to 55 in 2008 [10]. This reduction in the MMR was largely achieved through the utilization of ANC. Additionally, the WHO consistently updates the guidelines for postnatal care for mothers and new-borns, especially in low-resource settings, complementing recommendations on delivery techniques, new-born health care interventions, and others [11].

However, MHSB is not solely dependent on one determinant but several, including maternal household and regional conditions, maternal education, and mass media exposure [12]. For instance, maternal educational levels are an important determinant of health service utilization, as women who were able to read and write were almost five times more likely to seek ANC services than their counterparts[7,8]. Thus, identifying the determinants of MHSB in Africa is critical to improving the utilization of maternal health services and reducing the MMR worldwide.

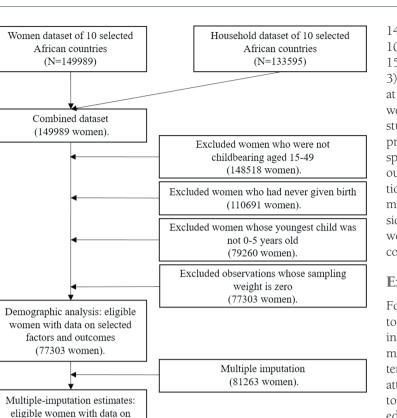
Besides the mothers' socioeconomic status, grouping them according to maternal age into groups below 19, 20-34, and above 35 years of age to conduct stratified research on maternal and child health can also be an important method [13,14]. Previous studies have shown that maternal age is a significant indicator affecting both antenatal and postnatal health-seeking behaviours, and is also associated with adverse pregnancy outcomes such as maternal and perinatal mortality [15], miscarriage, stillbirth [16], and systemic infections [17]. Adolescent mothers (aged 15-19) [18] and mothers with advanced maternal age (aged 35-49) [19] tend to demonstrate lower motivation to seek for continuum health services throughout pregnancy. During 2015-2020, Africa had the highest adolescent birth rate (ABR), estimated from the annual number of births per 1000 women aged 15-19 years measured in 201 countries and areas [20]. The ABR ranged from 111 births in Eastern Africa to 124 in Western Africa and 144 in Central Africa [21]. Although advanced maternal age (AMA) is also prevalent in African countries, where a high number of pregnancies is common as childbearing often continues until menopause [22], most AMA-specific studies are conducted in western high-income countries. Few studies have focused on MHSB among women of different childbearing age groups in Africa.

Given the importance of maternal health care utilization and the presence of region-specific knowledge gaps, this study aims to investigate the factors influencing MHSB across different ages in 10 African countries. Using data from the sixth round of the Multiple Indicator Cluster Survey (MICS6), we conducted pooled and age-specific analyses to provide practical evidence for interventions and to identify priorities for local policy-makers, foreign aid donors, and international organizations to reduce the MMR in Africa.

METHODS

Data source and participants

We utilized data from the MICS6, a standardized household questionnaire that provides nationally representative and internationally comparable data on the living conditions of mothers and children from 2017 to 2019 [23]. We initially collected the complete data set of 15 African countries in MICS6 – Algeria, the Central African Republic, Chad, Costa Rica, the Democratic Republic of Congo, Gambia, Ghana, Guinea Bissau, Lesotho, Madagascar, Sao Tome and Principe, Sierra Leone, Togo, Tunisia, and Zimbabwe. However, we only utilized data from 10 African countries that had the complete data for all the variables of interest – the Central African Republic, Chad, the Democratic Republic of Congo, Guinea Bissau, Gambia, Ghana, Madagascar, Sierra Leone, Togo, and Tunisia. Data on MHSB variables and other variables of interest were retrieved for a total of



149 989 women and 133 595 households in these 10 African countries. Women 1) who were aged 15 to 49 years old, 2) who had ever given birth, 3) whose youngest child was zero to five years old at the time of the survey, and 4) whose sampling weight was not equal to zero were included in the study. All the sample weights are calculated and provided in MICS data sets to account for nonresponse, oversampling, and subsampling. To obtain our final analysis sample, we dropped the observations with zero sampling weight, which was automatically dropped in multivariable logistic regression model. Finally, we included a total of 77 303 women and 68 391 households from 10 African countries in the final analysis (Figure 1).

Exposure

Following previous studies, we used 11 measures to determine MHSB [12,24].Variables of interest included childbirth experience (childbearing age, maternal parity, and age of the youngest child), maternal education and knowledge levels (educational attainment, HIV-related knowledge, and exposure to mass media), and marital status. We also included household factors such as the head of household's sex, the head of household's educational attainment, the household wealth index, and place of residence. Detailed definitions of each factor are provided in Table 1.

Figure 1. Flow diagram showing exclusions and final sample sizes of the study population, using the round six of Multiple Indicator Cluster Survey data.

selected factors and outcomes

(77303 women).

Table 1. Definition of 11 factors of maternal characteristics and household conditions associated with maternal health-seeking behaviour

FACTORS	DEFINITION	REFERENCE GROUP			
Childbearing age	A classified variable describing the age at the women gives birth to her last child. Calculated by woman's documented birthday and the year of their last birth, and classified in the following three categories: 1) 15-19, 2) 20-34, 3) 35-49.	15-19			
Maternal parity	A binary variable describing the amount of woman's birth, and classified in the following two categories: 1) 1-2, 2) 3 and above.	1-2			
Age of youngest child	A classified variable describing the age of women's youngest child from zero to five years old. Classified in the following six categories: 1) 0, 2) 1, 3) 2, 4) 3, 5) 4, 6) 5.				
Maternal Educational attainment	A classified variable describing women's educational level in the three following categories: 1) no schooling or pre-primary school, 2) primary school education, 3) secondary or higher education.	No schooling or pre-primary school			
HIV-related knowledge	A binary variable to reflect women's awareness of HIV-related knowledge, and classified in the two following categories: 1) yes, if the woman was aware of HIV-prevention methods (ie, having only one partner who has no other sex partners is uninfected and who always uses a condom); knowing that a healthy person can be HIV positive; and disagreeing with HIV-related misinformation, 2) no, otherwise.	No otherwise			
Exposure to mass media	A binary variable describing if women have access to mass media, and classified in the two following categories: 1) yes, if a woman used any mass media (including television, newspapers or magazine, or radio) at least once a week, 2) no, otherwise.	No otherwise			
Marital status	A binary variable describing women's marital condition. Based on the survey launched by UNICEF, marital status classified in the two 2 following categories: 1) married, 2) unmarried but living with a partner or single.	Unmarried but living with a partner or single			
Head of household's sex	A binary variable describing the biological sex of women's household head in the two following categories: 1) male, 2) female.	Male			
Head of household's educational attainment	A classified variable describing women's educational level using the three following categories: 1) no schooling or pre-primary school, 2) primary school education, 3) secondary or higher education.	No schooling or pre-primary school			
Household wealth index	hold wealth A classified variable describing household wealth level by ascertained through a selected set of household assets (computer, television, telephone, and internet, and classified in the five following categories: 1) the poorest, 2) second, 3) middle, 4) fourth, 5) the richest.				
Place of residence	A binary variable describing the women's place of resident in the two following categories: 1) urban, 2) rural.	Urban			

Outcomes

An operational continuum of care is one of the main factors in preventing pregnancy-related complications and decreasing the MMR [25]. The utilization of ANC, IPC, and PNC are integral parts of MHSB, so we followed previous research in coding the outcome variables. The WHO currently recommends a minimum of eight scheduled ANC visits (ANC8) [26]. Formerly, the recommended frequency was a minimum of four scheduled ANC visits (ANC4). However, given the low ANC attendance in Africa, we utilized the previous standard (ANC4) as our outcome variable [5]. ANC4 was defined as "Yes" and coded as "1" if the women had attended antenatal care at least four times during the last pregnancy. Otherwise, ANC4 was defined as "No" and coded as "0". In addition to ANC, having a skilled attendant at the birth and giving birth in a health institution are also important for the continuum of care, according to previous research by the WHO and other authoritative agencies [26,27]. Hence, the presence of a skilled attendant at birth and institutional delivery, which have been adopted as leading indicators of maternal health by several international agencies [28], were incorporated into IPC. IPC was defined as "Yes" and coded as "1" if the women gave birth in health institutions (hospitals, clinics or health centres, health posts, and other health care centres) in the last birth, or had a skilled health professional (doctor, nurse, or midwife) assist with the last delivery. Otherwise, IPC was defined as "No" and coded as "0". PNC was comprised of the umbilical cord examination, assessment of the infant's temperature, and breastfeeding recommendations within 48 hours after birth. PNC was defined as "Yes" and coded as "1" if the infant's umbilical cord was examined, someone examined the infant's temperature, or someone counselled the mother on breastfeeding, within 48 hours after the last birth. Otherwise, PNC was defined as "No" and coded as "0". Detailed definitions of each outcome are provided in Table 2.

Table 2. Definition of three outcomes that determine maternal health-seeking behaviour

MHSB OUTCOMES	DEFINITION	CATEGORY
ANC4	A binary variable, ANC4, was generated to indicate women's ANC utilization during their last pregnancy, which contains blood pressure measurement, and urine and blood sample test. For women who had attended antenatal care at least four times during the last pregnancy, ANC4 was defined as "Yes" and coded as "1". Otherwise, ANC4 was defined as "No" and coded as "0".	1) yes, 2) no
IPC	A binary variable. For women who 1) gave birth in health institutions (hospitals, clinics or health centres, health posts, and other health care centres) in the last birth, or 2) had a skilled health professional (doctor, nurse, or midwife) assisted with the last delivery, IPC was defined as "Yes" and coded as "1". Otherwise, IPC was defined as "No" and coded as "0".	1) yes, 2) no
PNC	A binary variable, was defined as "Yes" and coded as "1" if 1) the infant's umbilical cord was examined, 2) someone examined the infant's temperature, or 3) someone counselled the mother on breastfeeding within 48 h after the last birth. Otherwise, PNC was defined as "No" and coded as "0".	(1) yes, 2) no

ANC4 - minimum of four scheduled antenatal care, IPC - intrapartum care, PNC - postnatal care

Statistical analysis

We examined the association of each factor of interest with MHSB outcomes in different age groups by pooling data from 10 African countries. To ensure that these estimates were sufficiently representative in both pooled analysis and age-specific analysis, we applied sampling weights and performed clustering according to the guidelines provided by the MICS6 [29]. Consistent with the methods of a previous study, the sample was clustered at the primary sampling unit level to allow for the interdependence of error terms within clusters and households [30]. We also re-weighted observations in both analyses according to the population size of each country and included each country's fixed effects to explain unobservable national-level factors. Moreover, we treated the age of a woman's youngest child as a time-fixed effect to control for the average differences across years. In the pooled analysis, we utilized multivariable logistic regression modelling to investigate the factors affecting ANC, IPC, and PNC. The models were adjusted for maternal educational attainment, HIV-related knowledge, exposure to mass media, maternal parity, childbearing age, the youngest child's age, and marital status, as well as the head of household's educational attainment, the head of household's sex, the household wealth index, place of residence, and country, as appropriate. We then stratified women by childbearing age (dividing them into the following three age groups: 15-19 years old, 20-34 years old, and 35-49 years old) and repeated the analyses. Based on the above four sets of regression models, we ranked the factors according to their coefficient sizes (odds ratios (ORs)).

We used Stata version 16 (StataCorp LLC, College Station TX, USA) for all data analyses. Multiple imputations were used for missing values to increase the validity of this research. The level of statistical significance was set at 5% (P<0.05) for all statistical analyses.

RESULTS

Descriptive statistics

As shown in **Table 3**, the majority of women were between 20 and 34 years old. The proportions of women who were married and had more than three prior births, no formal education, no prior HIV-related knowledge, and no mass media exposure were 69.84%, 61.41%, 43.14%, 84.35%, and 59.52%, respectively. A total of 69.78% of the women lived in rural areas. 27.04% women were in households belonging to the lowest wealth quintile, whereas 13.35% were in households in the highest wealth quintile. Regarding household heads, 79.62% were men, and 40.00% of the heads of household had no formal education. Overall, IPC utilization among women was the highest (45.14%; 95% confidence interval (CI)=44.29%-46.00%), followed by PNC utilization (28.60%; 95% CI=27.82%-29.40%) and ANC4 utilization (27.69%; 95% CI=26.93%-28.46%). The prevalence of the use of all services (ie, ANC4, IPC, and PNC) was higher in women who had a lower parity (ie, one to two births), were more educated, lived in urban areas, were in highest wealth quintile households, had HIV-related knowledge, were exposed to mass media, had a head of household who was female, and had a head of household who had attained a relatively higher level of education.

Table 3. Distribution of maternal health-seeking behaviour by selected factors among women with childbearing age being 15 to 49 y old, using the sixth round of Multiple Indicator Cluster Surveys pooled across 10 African countries

Factor	WOMEN OBSERVED,	Prevalence, % (95% Cl)						
ACTOR	N (%)	ANC4	PNC					
otal sample for pooled	77 303	27.69% (26.93%-28.46%)	45.14% (44.29%-46.00%)	28.60% (27.82%-29.40%)				
nalysis across 10 countries	11 505	21.09/0 (20.99/0-20.10/0)	15.11 % (11.29 % 10.00 %)	20.00 % (21.02 %-29.10 %)				
Childbearing age								
15-19	10426 (13.49)	28.78% (26.65%-31.02%)	46.29% (43.94%-48.65%)	31.62% (29.42%-33.90%)				
20-34	51431 (66.53)	28.70% (27.77%-29.65%)	46.53% (45.49%-47.57%)	29.24% (28.29%-30.21%)				
35-49	15446 (19.98)	23.98% (22.38%-25.66%)	40.28% (38.40%-42.20%)	24.91% (23.20%-26.70%)				
Maternal parity number								
1-2	29832 (38.59)	32.32% (31.07%-33.60%)	48.36% (46.99%-49.73%)	32.56% (31.28%-33.87%)				
3 and above	47471 (61.41)	24.93% (23.99%-25.91%)	43.23% (42.14%-44.33%)	26.25% (25.27%-27.26%)				
Maternal education attainmen	nt							
No schooling	33348 (43.14)	20.48% (19.37%-21.65%)	34.30% (32.95%-35.68%)	22.60% (21.44%-23.81%)				
Primary	22568 (29.19)	24.47% (23.23%-25.74%)	43.48% (42.00%-44.97%)	26.27% (24.96%-27.62%)				
Secondary	21 385 (27.66)	34.82% (33.45%-36.23%)	53.44% (51.97%-54.91%)	34.28% (32.88%-35.70%)				
Aissing	2 (0.00)	0% (0%-0%)	100.00% (100.00%-100.00%)	23.50% (1.88%-83.08%)				
HV-related knowledge								
No	65205 (84.35)	26.72% (25.92%-27.54%)	43.62% (42.72%-44.53%)	27.73% (26.90%-28.58%)				
les	12098 (15.65)	32.36% (30.23%-34.54%)	52.51% (50.21%-54.79%)	32.81% (30.65%-35.05%)				
Aarital status		· · · · ·						
Jnmarried	23298 (30.14)	27.39% (26.04%-28.78%)	42.71% (41.17%-44.27%)	29.13% (27.72%-30.57%)				
Married	53989 (69.84)	27.82% (26.90%-28.75%)	46.21% (45.19%-47.23%)	28.37% (27.43%-29.33%)				
Missing	16 (0.02)	21.87% (5.37%-58.01%)	34.49% (8.14%-75.77%)	19.32% (4.67%-53.94%)				
Aass media exposure								
lo	46009 (59.52)	22.26% (21.37%-23.17%)	42.75% (41.69%-43.82%)	24.55% (23.62%-25.52%)				
7es	31 294 (40.48)	37.38% (36.01%-38.77%)	49.41% (47.98%-50.84%)	35.82% (34.45%-37.22%)				
lead of household's sex		, ,	× /					
Male	61 545 (79.62)	27.50% (26.66%-28.36%)	44.87% (43.91%-45.83%)	28.44% (27.57%-29.32%)				
Female	15758 (20.38)	28.31% (26.60%-30.09%)	46.06% (44.19%-47.93%)	29.16% (27.40%-30.99%)				
lead of household's education	. ,	,,						
No schooling	30921 (40.00)	23.61% (22.35%-24.92%)	34.34% (32.92%-35.78%)	26.13% (24.79%-27.52%)				
Primary	20415 (26.41)	24.07% (22.75%-25.44%)	40.80% (39.24%-42.39%)	25.58% (24.19%-27.03%)				
becondary	25787 (33.36)	31.21% (30.03%-32.42%)	51.94% (50.63%-53.25%)	31.19% (29.98%-32.42%)				
Missing	180 (0.23)	45.33% (27.37%-64.60%)	50.28% (32.55%-67.93%)	30.72% (19.30%-45.12%)				
Iousehold wealth index								
The poorest	20904 (27.04)	22.52% (21.17%-23.92%)	38.90% (37.24%-40.58%)	22.65% (21.27%-24.09%)				
Second	17936 (23.20)	25.65% (24.12%-27.23%)	41.15% (39.47%-42.87%)	25.18% (23.65%-26.78%)				
Middle	15484 (20.03)	26.84% (25.23%-28.57%)	44.62% (42.71%-46.55%)	27.52% (25.82%-29.29%)				
Fourth	12657 (16.37)	30.12% (28.31%-31.99%)	51.08% (49.06%-53.10%)	32.31% (30.41%-34.27%)				
The richest	10322 (13.35)	35.03% (32.87%-37.26%)	51.97% (49.65%-54.29%)	37.51% (35.29%-39.78%)				

Table 3. continued

FACTOR	WOMEN OBSERVED,	Prevalence, % (95% Cl)						
FACTOR	N (%)	ANC4	IPC	PNC				
Place of residence								
Urban	23364 (30.22)	33.67% (32.23%-35.15%)	53.48% (51.90%-55.05%)	36.17% (34.66%-37.71%)				
Rural	53939 (69.78)	24.35% (23.49%-25.23%)	40.50% (39.50%-41.50%)	24.38% (23.51%-25.28%)				
Youngest child age								
0	11012 (14.25)	35.07% (33.03%-37.15%)	64.42% (62.68%-66.12%)	39.47% (37.41%-41.58%)				
1	21814 (28.22)	44.97% (43.39%-46.56%)	75.22% (74.15%-76.27%)	45.94% (44.35%-47.54%)				
2	18076 (23.38)	34.53% (32.86%-36.23%)	52.16% (50.45%-53.86%)	34.63% (32.92%-36.38%)				
3	12134 (15.70)	3.91% (3.57%-4.29%)	3.93% (3.59%-4.29%)	3.77% (3.43%-4.14%)				
4	8245 (10.67)	3.14% (2.86%-3.45%)	3.36% (3.06%-3.69%)	3.16% (2.88%-3.47%)				
5	6022 (7.79)	1.46% (1.24%-1.72%)	1.55% (1.33%-1.81%)	1.48% (1.26%-1.74%)				

CI – confidence interval, ANC4 – minimum of four scheduled antenatal care, IPC – intrapartum care, PNC – postnatal care, HIV – human immunodeficiency virus

Pooled analysis

The full sample and age-specific regression results are presented in Table 4, and all factors associated with ANC4, IPC and PNC are ranked in Figure 2 (Panels A-D), Figure 3 (Panels A-D), and Figure 4 (Panels A-D), respectively.

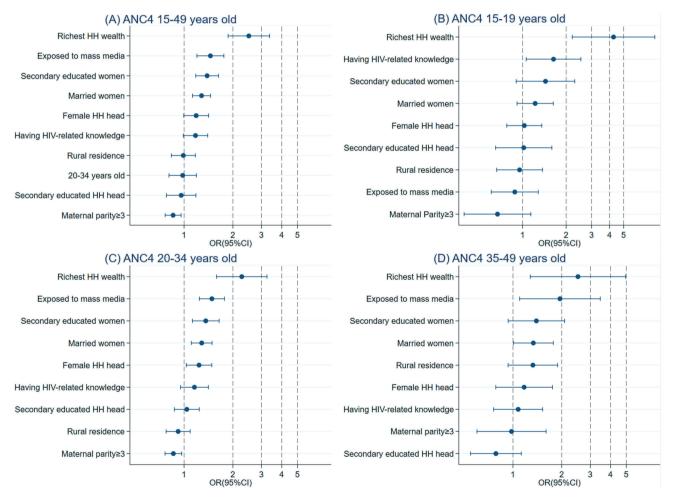


Figure 2. Relative ranking of factors associated with antenatal care from the full sample and age-specific model. Panel A: Utilization of ANC4 in women who bore a child at 15-49 years of age. Panel B: Utilization of ANC4 in women who bore a child at 15-19 years of age. Panel C: Utilization of ANC4 in women who bore a child at 20-34 years of age. Panel D: Utilization of ANC4 in women who bore a child at 35-49 years of age. Each row contains odds ratios (ORs) and 95% confidence intervals (CIs). HH – household, ANC4 – minimum of four scheduled antenatal care.

Table 4. Magnitudes of factors associated with maternal health-seeking behaviour in the full sample, 15-19, 20-34, and 35-49-year-old childbearing age groups

Factor	ANC4, OR (95% CI)					IPC, OR (95% CI)			PNC, OR (95% CI)			
	Full sample (15-49)	Group 1 (15-19)	Group 2 (20-34)	Group 3 (35-49)	Full sample (15-49)	Group 1 (15-19)	Group 2 (20-34)	Group 3 (35-49)	Full sample (15-49)	Group 1 (15-19)	Group 2 (20-34)	Group 3 (35-49)
Childbearing	age (reference group	p: 15-19)										
20-34	0.98 (0.81-1.19)				0.86 (0.76-0.99)†				0.85 (0.74-0.99)†			
35-49	0.92 (0.72-1.18)				0.89 (0.74-1.07)				0.86 (0.71-1.04)			
Maternal pari	ity number (referenc	e group: 1-2)										
3 and above	0.86 (0.76-0.96)‡	0.67 (0.39-1.14)	0.86 (0.76-0.97)†	0.98 (0.60-1.60)	0.92 (0.82-1.03)	0.63 (0.45-0.89)‡	0.95 (0.84-1.08)	0.99 (0.62-1.58)	0.94 (0.84-1.06)	0.63 (0.43-0.91)†	0.95 (0.83-1.08)	0.96 (0.60-1.5
Maternal edu	cation attainment (r	eference group: no	schooling)									
Primary	1.10 (0.95-1.27)	1.01 (0.67-1.50)	1.14 (0.95-1.37)	1.07 (0.79-1.45)	1.24 (1.08-1.42)‡	1.60 (1.19-2.16)‡	1.22 (1.02-1.46)†	1.13 (0.89-1.45)	1.25 (1.08-1.44)‡	1.34 (0.96-1.87)*	1.19 (1.01-1.41)†	1.35 (0.97-1.88
Secondary	1.39 (1.18-1.63)‡	1.44 (0.90-2.30)	1.36 (1.13-1.64)‡	1.40 (0.93-2.08)	1.49 (1.23-1.79)‡	1.75 (1.13-2.69)†	1.59 (1.29-1.95)‡	1.06 (0.68-1.67)	1.39 (1.20-1.62)‡	1.42 (0.94-2.14)	1.38 (1.15-1.66)‡	1.33 (0.87-2.0
HIV-related k	nowledge (reference	group: no)										
Yes	1.18 (0.99-1.40)*	1.64 (1.06-2.53)†	1.16 (0.95-1.41)	1.08 (0.76-1.53)	1.34 (1.15-1.56)‡	1.33 (1.04-1.71)†	1.34 (1.12-1.60)‡	1.36 (0.99-1.88)*	1.07 (0.87-1.31)	0.74 (0.48-1.14)	1.08 (0.86-1.36)	1.30 (0.96-1.78
Marital status	s (reference group: u	nmarried)										
Married	1.28 (1.13-1.45)‡	1.22 (0.91-1.63)	1.28 (1.11-1.49)‡	1.34 (1.01-1.77)†	1.15 (1.01-1.30)†	1.15 (0.91-1.45)	1.15 (1.01-1.30)†	1.13 (0.85-1.51)	1.03 (0.91-1.16)‡	0.75 (0.58-0.96)†	1.11 (0.95-1.29)	1.06 (0.82-1.3
Mass media e	exposure (reference §	group: no)										
Yes	1.45 (1.20-1.76)‡	0.88 (0.61-1.28)	1.48 (1.24-1.77)‡	1.95 (1.10-3.46)†	1.30 (1.16-1.45)‡	1.15 (0.91-1.45)	1.32 (1.13-1.54)‡	1.39 (0.98-1.97)*	1.29 (1.05-1.58)†	0.86 (0.59-1.25)	1.25 (1.03-1.53)†	1.92 (1.22-3.02
Head of hous	ehold's sex (referenc	e group: male)										
Female	1.19 (1.00-1.42)*	1.03 (0.78-1.36)	1.24 (1.03-1.48)†	1.17 (0.78-1.75)*	1.32 (1.15-1.52)‡	1.06 (0.77-1.45)	1.41 (1.21-1.65)‡	1.25 (0.94-1.66)	1.12 (0.95-1.32)	0.96 (0.71-1.28)	1.13 (0.94-1.34)	1.28 (0.89-1.8
Head of hous	ehold's education att	tainment (reference	e group: no schoolin	g)								
Primary	0.94 (0.79-1.12)	1.28 (0.92-1.80)	0.98 (0.82-1.17)	0.71 (0.51-1.00)*	1.19 (1.02-1.40)‡	0.96 (0.71-1.30)	1.27 (1.06-1.52)†	1.12 (0.82-1.52)	0.89 (0.74-1.07)	0.88 (0.66-1.16)	0.90 (0.73-1.10)	0.91 (0.61-1.3
Secondary	0.96 (0.78-1.18)	1.02 (0.65-1.59)	1.04 (0.87-1.24)	0.79 (0.55-1.13)	1.26 (1.08-1.47)‡	1.19 (0.84-1.69)	1.37 (1.14-1.64)‡	0.96 (0.68-1.35)	0.84 (0.69-1.03)	0.84 (0.55-1.30)	0.88 (0.73-1.07)	0.77 (0.52-1.14
Household w	ealth index (reference	ce group: the poore	st)									
Second	1.33 (1.15-1.55)‡	1.67 (1.24-2.25)‡	1.27 (1.06-1.51)‡	1.36 (0.93-2.00)	1.30 (1.12-1.50)‡	1.28 (0.92-1.80)	1.27 (1.09-1.47)‡	1.43 (1.07-1.92)†	1.25 (1.08-1.44)‡	1.21 (0.92-1.58)	1.24 (1.06-1.44)‡	1.33 (0.93-1.9
Middle	1.47 (1.25-1.73)‡	1.68 (1.13-2.49)†	1.40 (1.14-1.72)‡	1.57 (1.13-2.19)‡	1.75 (1.47-2.09)‡	1.80 (1.28-2.55)‡	1.64 (1.33-2.01)‡	2.18 (1.62-2.92)‡	1.44 (1.19-1.73)‡	1.94 (1.33-2.83)‡	1.35 (1.12-1.62)‡	1.44 (1.08-1.92
Fourth	1.62 (1.32-2.00)‡	1.84 (1.14-2.96)†	1.59 (1.27-1.99)‡	1.52 (0.95-2.44)*	2.45 (2.04-2.94)‡	2.69 (1.86-3.88)‡	2.17 (1.77-2.68)‡	3.50 (2.53-4.83)‡	1.57 (1.22-1.99)‡	2.42 (1.71-3.43)‡	1.39 (1.09-1.77)‡	1.80 (1.13-2.84
The richest	2.51 (1.87-3.36)‡	4.26 (2.20-8.22)‡	2.27 (1.59-3.25)‡	2.52 (1.28-4.96)‡	3.97 (3.20-4.91)‡	3.35 (2.10-5.35)‡	3.72 (2.85-4.86)‡	5.70 (3.74-8.68)‡	2.34 (1.83-2.99)‡	3.05 (1.79-5.21)‡	2.09 (1.59-2.76)‡	2.75 (1.65-4.57
Place of resid	ence (reference grou	ıp: urban)										
Rural	0.99 (0.83-1.17)	0.95 (0.66-1.37)	0.93 (0.78-1.09)	1.33 (0.93-1.89)	0.65 (0.54-0.79)‡	0.54 (0.39-0.73)‡	0.66 (0.53-0.81)‡	0.70 (0.51-0.97)†	0.70 (0.57-0.85)‡	0.80 (0.57-1.11)	0.62 (0.51-0.76)‡	0.98 (0.68-1.4
Year dummies	Included	Included	Included	Included	Included	Included	Included	Included	Included	Included	Included	Included
Country dummies	Included	Included	Included	Included	Included	Included	Included	Included	Included	Included	Included	Included
_cons	0.44 (0.32-0.60)‡	0.46 (0.24-0.87)†	0.46 (0.34-0.63)‡	0.22 (0.10-0.47)‡	1.25 (0.95-1.64)	1.90 (1.14-3.15)†	1.04 (0.78-1.40)	0.78 (0.37-1.62)	0.84 (0.64-1.10)	0.63 (0.38-1.04)*	0.87 (0.65-1.16)	0.40 (0.20-0.83

HH - household, ANC4 - minimum of four scheduled antenatal care, IPC - intrapartum care, PNC - postnatal care, OR - odds ratio, CI - confidence interval

†P<0.05.

‡P<0.01.

 $\overline{}$

2022 • Vol. 12 • 04095

PAPERS

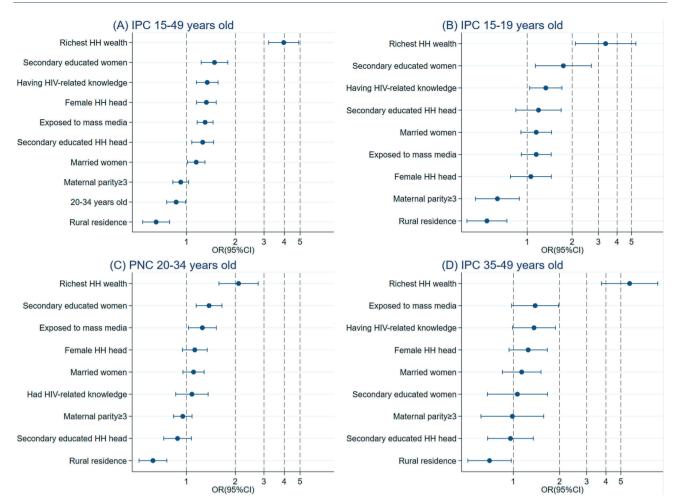


Figure 3. Relative ranking of factors associated with intrapartum care from the full sample and age-specific model. Panel A: Utilization of IPC in women who bore a child at 15-49 years of age. Panel B: Utilization of IPC in women who bore a child at 15-19 years of age. Panel C: Utilization of IPC in women who bore a child at 20-34 years of age. Panel D: Utilization of IPC in women who bore a child at 35-49 years of age. Each row contains odds ratios (ORs) and 95% confidence intervals (CIs). HH – household, IPC – intrapartum care.

ANC4 Utilization

In the full sample model, women in the highest wealth quintile households showed the highest utilization of ANC4 (OR=2.51; 95% CI=1.87-3.36, P<0.001), followed by those exposed to mass media (OR=1.45; 95% CI=1.20-1.76, P<0.001), those with higher education level (secondary school education: OR=1.39; 95% CI=1.18-1.63, P<0.001), and those who were married (OR=1.28; 95% CI=1.13-1.45, P<0.001). However, a higher maternal parity was associated with a lower utilization of ANC4 (three births and above: OR=0.86; 95% CI=0.76-0.96, P<0.007).

In the age-specific regression model, being in a household in the highest wealth quintile was the strongest predictor of ANC4 utilization in all three childbearing age groups – 15-19 (OR=4.26; 95% CI=2.20-8.22, P < 0.001), 20-34 (OR=2.27; 95% CI=1.59-3.25, P < 0.001), and 35-49 (OR=2.52; 95% CI=1.28-4.96, P < 0.001) years old. Having HIV-related knowledge was the second strongest predictor for ANC4 utilization in women whose age at childbearing was 15-19 years (OR=1.64; 95% CI=1.06-2.53, P = 0.027), while exposure to mass media was the second strongest predictor in women aged 20-34 years (OR=1.48; 95% CI=1.24-1.77, P < 0.001) and women aged 35-49 years (OR=1.95; 95% CI=1.10-3.46, P = 0.022). Moreover, marriage only affected the association with ANC4 utilization in women aged 20-34 years (OR=1.28; 95% CI=1.11-1.49, P = 0.001) and in those aged 35-49 years (OR=1.34; 95% CI=1.01-1.77, P = 0.045). Additionally, higher education levels (OR=1.36; 95% CI=1.13-1.64, P = 0.001), having a female head of household (OR=1.24; 95% CI=1.03-1.48, P = 0.022), and higher maternal parity (three births and above: OR=0.86; 95% CI=0.76-0.97, P = 0.012) were significantly associated with ANC4 utilization in women whose age at childbearing was 20-34 years. However, these factors did not affect the utilization in women whose age at childbearing was 20-34 years.

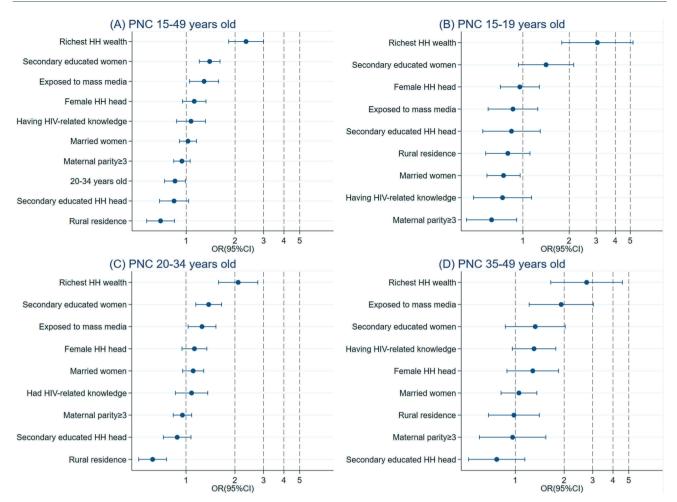


Figure 4. Relative ranking of factors associated with postnatal care from the full sample and age-specific model. Panel A: Utilization of PNC in women who bore a child at 15-49 years of age. Panel B: Utilization of PNC in women who bore a child at 15-19 years of age. Panel C: Utilization of PNC in women who bore a child at 20-34 years of age. Panel D: Utilization of PNC in women who bore a child at 35-49 years of age. Each row contains odds ratios (ORs) and 95% confidence intervals (CIs). HH – household, PNC – postnatal care.

IPC utilization

In the full sample model, all factors were significantly associated with the utilization of IPC. Similar to ANC, women from households in the highest wealth quintile showed the highest utilization of IPC (OR=3.97; 95% CI=3.20-4.91, P<0.001), followed by those with higher education levels (secondary school education: OR=1.49; 95% CI=1.23-1.79, P<0.001), with HIV-related knowledge (OR=1.34; 95% CI=1.15-1.56, P<0.001), with a female head of household (OR=1.32; 95% CI=1.15-1.52, P<0.001), exposed to mass media (OR=1.30; 95% CI=1.16-1.45, P<0.001), whose head of household attained a higher education level (OR=1.26; 95% CI=1.08-1.47, P=0.004), and who were married (OR=1.15; 95% CI=1.01-1.30, P=0.030). However, a higher childbearing age (20-34 years old: OR=0.86; 95% CI=0.76-0.99, P=0.031) and residence in rural areas (OR=0.65; 95% CI=0.54-0.79, P<0.001) were associated with a lower utilization of IPC.

In the age-specific regression model, the significant factors were the same for women whose age at childbearing was 20-34 years as for the full sample. Interestingly, in women aged 35-49 years, only two factors, having a household in the highest wealth quintile (OR=5.70; 95% CI=3.74-8.68, P<0.001) and residing in rural areas (OR=0.70; 95% CI=0.51-0.97, P=0.032), were significantly associated with the utilization of IPC. Moreover, in women whose age at childbearing was 12-19 years, being in a household in the highest wealth quintile (OR=3.35; 95% CI=2.10-5.35, P<0.001), higher education levels (OR=1.75; 95% CI=1.13-2.64, P=0.011), having HIV-related knowledge (OR=1.33; 95% CI=1.04-1.71, P<0.001), higher maternal parity (three births and above: OR=0.63; 95% CI=0.45-0.89, P=0.008) and residence in rural areas (OR=0.54; 95% CI=0.39-0.73, P<0.001) were significantly associated with IPC utilization.

PNC utilization

In the full sample model, women whose households were in the highest wealth quintile (OR=2.34; 95% CI=1.83-2.99, P<0.001), who had higher education levels (secondary school education: OR=1.39; 95% CI=1.20-1.62, P<0.001), who were exposed to mass media (OR=1.29; 95% CI=1.05-1.58, P=0.016), who had a higher childbearing age (20-34 years old: OR=0.85; 95% CI=0.74-0.99, P=0.035) and who lived in rural areas (OR=0.70; 95% CI=0.57-0.85, P<0.001) were significantly associated with the utilization of PNC.

In the age-specific regression model, the significant factors were the same for women whose age at childbearing was 20-34 years as for the full sample, except for childbearing age. In women whose age at childbearing was 35-49 years, only those in households in the highest wealth quintiles (OR=2.75; 95% CI=1.65-4.57, P<0.001) and those exposed to mass media (OR=1.92; 95% CI=1.22-3.02, P=0.005) significantly predicted PNC utilization. Women who had households in the highest wealth quintile (OR=3.05; 95% CI=1.79-5.21, P<0.001), and were married (OR=0.75; 95% CI=0.58-0.96, P<0.022), and higher maternal parity (three births and above: OR=0.63; 95% CI=0.43-0.91, P=0.015) were significantly associated with PNC utilization in the 15-19-year-old age group.

DISCUSSION

Our findings demonstrated that household wealth, maternal education, place of residence, HIV-related knowledge, mass media exposure, marital status, and maternal parity were significant determinants of MHSB (ie, utilization of ANC, IPC, and PNC) among different age groups.

The strong association between household wealth and MHSB outcomes may indicate that maternal health services could be expensive in these 10 African countries. A prior study in Togo revealed that families of lower socioeconomic status (eg, lower household wealth, lower maternal education, and those in rural areas) could not afford institutional delivery, as individuals with low socioeconomic status who gave birth in a hospital could remain in debt for years [31]. A previous study [32] and data from the World Bank also suggest that more than a quarter of the population in eight countries in Sub-Saharan Africa (SSA) (Ghana, Kenya, Malawi, Niger, Senegal, Uganda, Tanzania, and Zambia) could be pushed into poverty by out-of-pocket payments for health services [33]. To remove financial barriers and improve equity of access, efforts should be geared towards ensuring that the costs of maternal health services are within the financial abilities of low-income families through waiving user fees and offering free facility-based delivery.

This study indicates that MHSB among women less than 35 years old was strongly influenced by their educational attainment. This is consistent with prior studies conducted in SSA, which showed that levels of education equal to secondary school and above were associated with higher utilization of maternal health care services [34,35]. Evidence has shown that female educational attainment can improve health literacy [36], defined as a person's capacity to obtain, process, and understand basic health information and the services needed to make appropriate health decisions [37]. Studies on health literacy and women's reproductive health have reported that health literacy plays an important role in women's information seeking and reproductive knowledge [38], which may subsequently impact their health behaviours and outcomes. For women of AMA, personal experiences and habits during their lifespan may play a more important role than educational attainment, thus weakening the influence of educational attainment on MHSB. However, further research is needed to confirm these hypotheses.

Furthermore, we found that HIV-related knowledge was a significant determinant for both ANC4 (in the 15-19-year age group) and IPC (in the full sample, 15-19-year age group, and 20-34-year age group) utilization, indicating that access to HIV-related knowledge may be provided in schools or other through interventions targeted towards young mothers, such as the Determined, Resilient, Empowered, AIDS-Free, Mentored, and Safe (DREAMS) programme [39] conducted by the United States Agency for International Development (US-AID), which aims to reduce the rates of HIV among adolescent girls and young women in SSA. Additionally, possessing comprehensive and correct knowledge of HIV, such as the risk of mother-to-child transmission, may better motivate mothers to seek maternal health care services. Thus, focused efforts are needed to improve health education, especially education related to reproductive health and HIV provided to adolescent mothers, and to raise awareness of MHSB.

We also found that living in rural areas was negatively associated with IPC and PNC utilization. Previous studies in Ghana found similar results: geographical barriers were not only the most common reason for having no attendants at a birth [40] but also the cause of delayed delivery and prolonged labour, resulting in nearly 149 maternal deaths in health facilities in 2011 [41]. Access to maternal health care facilities continues to pose a challenge for residents in rural areas in Africa due to transportation-related barriers and poor primary health care (PHC). A study including data from 100 databases on 48 SSA countries and islands estimated that approximately 28% of women of childbearing age lived more than two hours away from the nearest public hospital and were geographically marginalized from health care facilities [42]. Additionally, women living in rural areas are often less educated and less independent than their urban counterparts. A previous report by the WHO Regional Office of Africa suggested that modern health care services leave the predominantly rural population woefully underserved, as the majority of services are clinic-based, physician-oriented, and urban-centred [43]. Since reducing the travel time to a health facility is crucial for motivating and encouraging women to utilize maternal health services, policymakers should rethink the design of the health system and prioritize improvements to PHC to ensure equal access to comprehensive maternal health care.

For women whose age at childbearing was greater than 19 years old, we found that mass media exposure played an essential role in MHSB. This may be attributed to the differences in lifestyles and mass media usage among women of different ages. Our results are in line with those of a previous study conducted in Ethiopia, which demonstrated that women exposed to mass media at least twice a week were more likely to utilize maternal health services than those with less exposure [44]. Moreover, research has shown that mass media exposure significantly influences maternal health awareness [45] and that advertising campaigns provided women (as well as their husbands) with maternal health knowledge [46]. Besides providing education, promoting maternal health awareness via mass media (such as online applications and social media platforms) may be an effective intervention strategy to improve MHSB among women aged 20 to 49 in these 10 African countries.

We found a statistically significant association between marital status and utilization of ANC4 and IPC among our full sample; specifically, married women were more likely to utilize these services. Previous studies in African countries have also shown similar results in the utilization of maternity services [47,48]. This disparity may be due to stigmatization [49] and marginalization [50] of premarital sex and pregnancies in single mothers; thus, women who conceive out of wedlock may be less motivated to attend health care facilities [51]. Our results also demonstrated that, among women whose age at childbearing was less than 19 years, marriage appeared to be a barrier to the utilization of PNC. Previous studies have shown that child marriage could decrease the utilization of postnatal services [52,53]. A possible explanation might be that, as child brides are usually solely dependent on their husbands and mothers-in-law, they have limited decision-making autonomy regarding their own health care, which negatively influences MHSB. These individuals may also face social isolation and information barriers [52]. Another possibility might be that these families may focus more on the health of the baby than on that of the mother and hence would allot their limited finances to the utilization of ANC4 and IPC rather than the utilization of PNC for mothers. Therefore, maternal health care programmes should target unmarried pregnant women by increasing community support for changing social and gender norms. For married adolescent girls, broader interventions that focus on improving their decision-making autonomy may help to increase their utilization of maternal services.

We also found that high maternal parity was one of the greatest barriers to MHSB for women whose age at childbearing was less than 35 years old. This may be because young multiparous mothers tend to rely on their experience in previous pregnancies and do not feel the need to obtain maternal health care services from facilities [54]. However, women of AMA are more likely to seek maternal health care services due to their increased risks. Considering the significant association between high maternal parity and poor pregnancy outcomes, such as obstetric complications and perinatal death [55], future programmes should devote more attention to young multiparous mothers.

Limitations

This study has several limitations, the first being recall bias; as the MICS6 questionnaire relies on self-reported data, recall bias is expected regarding questions on women's MHSB during their last pregnancy. Second, we utilized ANC4 as our antenatal outcome instead of ANC8 recommended by the current WHO guidelines, as we found an extremely low prevalence of ANC8 among women in these 10 African countries. Third, the use of cross-sectional data prevented us from drawing causal inferences. Furthermore, outcomes may have been affected by omitted factors that may have been associated with the utilization of maternal health services. For example, spousal communication, dependency, transport, access to roads, as well as accessibility to and capacity of health care facilities may have an impact on a woman's decision to seek professional care for child-birth. However, because the availability and completeness of these variables in Africa were poor, they were not analysed in this study.

CONCLUSIONS

Our research provided further information on the direct and indirect factors associated with the utilization of maternal health care services by childbearing women of different age groups in these 10 African countries. More attention should be given to women with low socioeconomic status, low HIV-related knowledge, less mass media exposure, and high maternal parity. Additionally, the heterogeneous results among different age groups suggest that age-specific programmes and national policies are crucial for improving MHSB and thereby reducing the MMR in Africa.

Disclaimer: The funders had no role in study design, data collection, data analysis, the decision to publication and preparation of the manuscript.

Ethics approval: This study was conducted according to the guidelines laid down in the Declaration of Helsinki and all procedures involving research study participants were approved by 10 African countries (the Central African Republic, Chad, Democratic Republic of Congo, Guinea Bissau, Gambia, Ghana, Madagascar, Sierra Leone, Togo, and Tunisia). Written informed consent was obtained from all subjects/patients. The data used in the study consisted of a publicly available de-identified dataset, which was retrieved from the UNICEF MICS website with permission.

Funding: The study design of this work was supported by the National Natural Science Foundation of China (grant number 72074130). Kun Tang received this grant.

Authorship contributions: KT and QH contributed to the study conceptualization, data analysis, interpretation of results, drafting, and revision of the manuscript and approved the final version of the manuscript. MA, ZH, XM, MH and TZ contributed to the data sorting and analysis, and drafting of the manuscript. XQ and JH contributed to the revision and formatting of the manuscript. KT is the guarantor of this work and, as such, had full access to all the data used in the study and takes responsibility for the integrity of the data and the accuracy of the data analysis.

Disclosure of interest: The authors completed the ICMJE Disclosure of Interest Form (available upon request from the corresponding author) and disclose no relevant interests.

- 1 World Health Organization. World Health Statistics 2016: Monitoring Health for the SDGs. 2016. Available: https://reliefweb.int/report/world/world-health-statistics-2016-monitoring-health-sdgs?gclid=Cj0KCQiAxoiQBhCRARIsAPsvo-xBUCk5mNSa4CigGHFmlfgUoj6yEGaAT297E7wENGSXD-Xnw92cGSIaAqBHEALw_wcB. Accessed.
- 2 Trends in maternal mortality 2000 to 2017: estimates by WHO, UNICEF, UNFPA, World Bank Group and the United Nations Population Division: executive summary. Available: https://apps.who.int/iris/handle/10665/327596. Accessed.
- 3 Maternal mortality: Levels and trends 2000 to 2017. Available: https://www.who.int/publications/i/item/9789241516488. Accessed.
- 4 Alkema L, Chou D, Hogan D, Zhang S, Moller A-B, Gemmill A, et al. Global, regional, and national levels and trends in maternal mortality between 1990 and 2015, with scenario-based projections to 2030: a systematic analysis by the UN Maternal Mortality Estimation Inter-Agency Group. Lancet. 2016;387:462-74. Medline:26584737 doi:10.1016/S0140-6736(15)00838-7
- 5 Guo F, Xiong H, Qi X, Takesue R, Zou B, Siyu, He P, Qiwei, et al. Maternal health-seeking behavior and associated factors in the Democratic Republic of the Congo. Health Educ Behav. 2021;48:700-9. Medline:34018440 doi:10.1177/10901981211010438
- **6** Guo F, Qi X, Xiong H, He Q, Zhang T, Zou S, et al. Trends of maternal health service coverage in the Democratic Republic of the Congo: a pooled cross-sectional study of MICS 2010 to 2018. BMC Pregnancy Childbirth. 2021;21:748. Medline:34740321 doi:10.1186/s12884-021-04220-7
- 7 Ochieng CA, Odhiambo AS. Barriers to formal health care seeking during pregnancy, childbirth and postnatal period: a qualitative study in Siaya County in rural Kenya. BMC Pregnancy Childbirth. 2019;19:339. Medline:31533640 doi:10.1186/ s12884-019-2485-2
- 8 Chadoka-Mutanda N, Odimegwu CO. MATERNAL HEALTH-SEEKING BEHAVIOUR AND UNDER-FIVE MORTALITY IN ZIMBABWE. J Biosoc Sci. 2017;49:408-21. Medline:27324982 doi:10.1017/S0021932016000298
- **9** Perumal N, Cole DC, Ouédraogo HZ, Sindi K, Loechl C, Low J, et al. Health and nutrition knowledge, attitudes and practices of pregnant women attending and not-attending ANC clinics in Western Kenya: a cross-sectional analysis. BMC Pregnancy Childbirth. 2013;13:146. Medline:23845074 doi:10.1186/1471-2393-13-146
- 10 Sean Kehoe JPNaJEN. Maternal and Infant Deaths: Chasing Millennium Development Goals 4 and 5. 2010. Available: https://books.google.co.kr/books?hl=zh-CN&lr=&id=0fpNzSBDa74C&roi=fnd&rpg=PA287&rdq=Egypt,+MMR%EF%B-C%8C2010&rots=K2bXBY2tdG&sig=IAm3865Z7XZJ693xCkAhNzlYgnI&redir_esc=y#v=onepage&rq=Egypt%2C%20 MMR%EF%BC%8C2010&rf=false. Accessed.
- 11 Charlotte Warren PD. Lalla Toure, Pyande Mongi. Opportunities for Africa's Newborns: Postnatal care. Available: https://www.who.int/pmnch/media/publications/aonsectionIII_4.pdf. Accessed.
- 12 Simkhada B. Teijlingen ERv, Porter M, Simkhada P. Factors affecting the utilization of antenatal care in developing countries: systematic review of the literature. J Adv Nurs. 2008;61:244-60. Medline:18197860 doi:10.1111/j.1365-2648.2007.04532.x

- 13 Farley TF, Hambidge S, Daley M. Association of low maternal education with neural tube defects in Colorado, 1989–1998. Public Health. 2002;116:89-94. Medline:11961676 doi:10.1016/S0033-3506(02)00509-7
- 14 Bishop C, Small N, Mason D, Corry P, Wright J, Parslow RC, et al. Improving case ascertainment of congenital anomalies: findings from a prospective birth cohort with detailed primary care record linkage. BMJ Paediatr Open. 2017;1:e000171. Medline:29637167 doi:10.1136/bmjpo-2017-000171
- 15 Grønvik T, Fossgard Sandøy I. Complications associated with adolescent childbearing in Sub-Saharan Africa: A systematic literature review and meta-analysis. PLoS One. 2018;13:e0204327. Medline:30256821 doi:10.1371/journal.pone.0204327
- 16 Frick AP. Advanced maternal age and adverse pregnancy outcomes. Best Pract Res Clin Obstet Gynaecol. 2021;70:92-100. Medline:32741623 doi:10.1016/j.bpobgyn.2020.07.005
- 17 Ganchimeg T, Ota E, Morisaki N, Laopaiboon M, Lumbiganon P, Zhang J, et al. Pregnancy and childbirth outcomes among adolescent mothers: a W orld H ealth O rganization multicountry study. BJOG. 2014;121:40-8. Medline:24641534 doi:10.1111/1471-0528.12630
- 18 United Nations DoEaSA. World Fertility 2019. Available: https://www.un.org/en/development/desa/population/publications/ pdf/fertility/World_Fertility_2019.pdf. Accessed.
- **19** Regassa N. Antenatal and postnatal care service utilization in southern Ethiopia: a population-based study. Afr Health Sci. 2011;11:390. Medline:22275929
- 20 United Nations DoEaSA. World Fertility and Family Planning 2020. Available: https://www.un.org/development/desa/pd/sites/ www.un.org.development.desa.pd/files/files/documents/2020/Aug/un_2020_worldfertilityfamilyplanning_highlights.pdf. Accessed.
- 21 Nations U. Adolescent Fertility since the International Conference on Population and Development (ICPD) in Cairo 2013. Available: https://www.un.org/en/development/desa/population/publications/pdf/fertility/Report_Adolescent-Fertility-since-ICPD. pdf. Accessed.
- 22 Engaging Families for Healthy Pregnancies. Available: https://healthcommcapacity.org/hc3resources/engaging-families-for-healthy-pregnancies/. Accessed.
- 23 2018 Multiple Indicator Cluster Survey (MICS6) Briefing. Available: https://www.unicef.org/iraq/reports/2018-multiple-indicator-cluster-survey-mics6-briefing. Accessed.
- 24 Adamu YM, Salihu H. Barriers to the use of antenatal and obstetric care services in rural Kano, Nigeria. J Obstet Gynaecol. 2002;22:600-3. Medline:12554244 doi:10.1080/0144361021000020349
- 25 Postnatal Care for Mothers and Newborns Highlights from the World Health Organization. 2013 Guidelines Available: https://www.who.int/maternal_child_adolescent/publications/WHO-MCA-PNC-2014-Briefer_A4.pdf?ua=1. Accessed.
- 26 WHO recommendations on antenatal care for a positive pregnancy experience. 2016. Available: https://apps.who.int/iris/bit-stream/handle/10665/250796/9789241549912-eng.pdf. Accessed.
- 27 Van Lerberghe W, De Brouwere V. Of blind alleys and things that have worked: history's lessons on reducing maternal mortality. Safe motherhood strategies: a review of the evidence. Stud Health Serv Organ Policy. 2001.
- 28 Opportunities for Africa's newborns. 2005. Available: https://www.who.int/pmnch/media/publications/oanfullreport.pdf. Accessed.
- 29 United Nations International Children's Emergency Fund. MICS6 TOOLS. 2018. Available: https://mics.unicef.org/ tools?round=mics6#data-processing. Accessed.
- 30 Li Z, Kim R, Vollmer S, Subramanian S. Factors associated with child stunting, wasting, and underweight in 35 low-and middle-income countries. JAMA network open. 2020;3:e203386. Medline:32320037 doi:10.1001/jamanetworkopen.2020.3386
- 31 Arnold J, Samson M, Schechter J, Goodwin AS, Braganza S, Sesso GC, et al. Getting there: overcoming barriers to reproductive and maternal health services access in Northern Togo – A Qualitative Study. World Med Health Policy. 2016;8:223-44. doi:10.1002/wmh3.195
- 32 Agyepong IA, Sewankambo N, Binagwaho A, Coll-Seck AM, Corrah T, Ezeh A, et al. The path to longer and healthier lives for all Africans by 2030: the Lancet Commission on the future of health in sub-Saharan Africa. Lancet. 2017;390:2803-59. Med-line:28917958 doi:10.1016/S0140-6736(17)31509-X
- 33 United Nations. The Millennium Development Goals Report 2015. 2015. Available: https://www.un.org/millenniumgoals/2015_ MDG_Report/pdf/MDG%202015%20rev%20(July%201).pdf. Accessed.
- **34** Oti SO, van de Vijver SJ, Agyemang C, Kyobutungi C. The magnitude of diabetes and its association with obesity in the slums of N airobi, K enya: results from a cross-sectional survey. Trop Med Int Health. 2013;18:1520-30. Medline:24118454 doi:10.1111/tmi.12200
- 35 Sakeah E, Doctor HV, McCloskey L, Bernstein J, Yeboah-Antwi K, Mills S. Using the community-based health planning and services program to promote skilled delivery in rural Ghana: socio-demographic factors that influence women utilization of skilled attendants at birth in Northern Ghana. BMC Public Health. 2014;14:344. Medline:24721385 doi:10.1186/1471-2458-14-344
- **36** Sørensen K, Pelikan JM, Röthlin F, Ganahl K, Slonska Z, Doyle G, et al. Health literacy in Europe: comparative results of the European health literacy survey (HLS-EU). Eur J Public Health. 2015;25:1053-8. Medline:25843827 doi:10.1093/eurpub/ckv043
- 37 Kindig DA, Panzer AM, Nielsen-Bohlman L. Health literacy: a prescription to end confusion. 2004.
- 38 Kilfoyle KA, Vitko M, O'Conor R, Bailey SC. Health Literacy and Women's Reproductive Health: A Systematic Review. J Womens Health (Larchmt). 2016;25:1237-55. Medline:27564780 doi:10.1089/jwh.2016.5810
- 39 Dreams. Dreaming of an AIDS-Free Future. 2018. Available: https://srhrindex.srhrforall.org/uploads/2019/11/2018_DREAMS-Report-Dreaming-of-an-AIDS-Free-Future.pdf. Accessed.
- 40 GSS G. Ghana statistical service (GSS), Ghana health service (GHS), and ICF macro. Accra: Ghana Demogr Health Surv. 2009;2008:79-96.

He et al.

- 42 Ouma PO, Maina J, Thuranira PN, Macharia PM, Alegana VA, English M, et al. Access to emergency hospital care provided by the public sector in sub-Saharan Africa in 2015: a geocoded inventory and spatial analysis. Lancet Glob Health. 2018;6:e342-50. Medline:29396220 doi:10.1016/S2214-109X(17)30488-6
- 43 Organization TWH. Addressing the Challenge of Women's Health in Africa: A Summary of the Report of the Commission on Women's Health in the African Region. 2017. Available: https://www.afro.who.int/sites/default/files/2017-06/report-of-thecommission-on-womens-health-in-the-african-region-who_acsummary-comp.pdf. Accessed.
- 44 Gebre E, Worku A, Bukola F. Inequities in maternal health services utilization in Ethiopia 2000–2016: magnitude, trends, and determinants. Reprod Health. 2018;15:119. Medline:29973244 doi:10.1186/s12978-018-0556-x
- 45 Igbinoba AO, Soola EO, Omojola O, Odukova J, Adekeve O, Salau OP. Women's mass media exposure and maternal health awareness in Ota, Nigeria. Cogent Soc Sci. 2020;6:1766260. doi:10.1080/23311886.2020.1766260
- 46 Zamawe C, Banda M, Dube A. The effect of mass media campaign on Men's participation in maternal health: a cross-sectional study in Malawi. Reprod Health. 2015;12:31. Medline:25881061 doi:10.1186/s12978-015-0020-0
- 47 McIntyre MJ, Francis K, Chapman Y. National review of maternity services 2008: women influencing change. BMC Pregnancy Childbirth. 2011;11:53. Medline:21762522 doi:10.1186/1471-2393-11-53
- 48 Tsegav Y, Gebrehiwot T, Goicolea I, Edin K, Lemma H, Sebastian MS. Determinants of antenatal and delivery care utilization in Tigray region, Ethiopia: a cross-sectional study. Int J Equity Health. 2013;12:30. Medline:23672203 doi:10.1186/1475-9276-12-30
- 49 Mekonnen Y, Mekonnen A. Factors influencing the use of maternal healthcare services in Ethiopia. J Health Popul Nutr. 2003;21:374-82. Medline:15038593
- 50 Burrowes S, Holcombe SJ, Jara D, Carter D, Smith K. Midwives' and patients' perspectives on disrespect and abuse during labor and delivery care in Ethiopia: a qualitative study. BMC Pregnancy Childbirth. 2017;17:263. Medline: 28830383 doi:10.1186/ s12884-017-1442-1
- 51 Shahabuddin A, Delvaux T, Nöstlinger C, Sarker M, Bardají A, Sharkey A, et al. Maternal health care-seeking behaviour of married adolescent girls: A prospective qualitative study in Banke District, Nepal. PLoS One. 2019;14:e0217968. Medline:31237907 doi:10.1371/journal.pone.0217968
- 52 Sekine K, Carter DJ. The effect of child marriage on the utilization of maternal health care in Nepal: A cross-sectional analysis of Demographic and Health Survey 2016. PLoS One. 2019;14:e0222643. Medline:31536591 doi:10.1371/journal.pone.0222643
- 53 Carvajal L, Wilson E, Harris Requejo J, Newby H, de Carvalho Eriksson C, Liang M, et al. Basic maternal health care coverage among adolescents in 22 sub-Saharan African countries with high adolescent birth rate. J Glob Health. 2020;10:021401. Medline:33312517 doi:10.7189/jogh.10.0201401
- 54 Zhao Q, Huang ZJ, Yang S, Pan J, Smith B, Xu B. The utilization of antenatal care among rural-to-urban migrant women in Shanghai: a hospital-based cross-sectional study. BMC Public Health. 2012;12:1012. Medline:23170773 doi:10.1186/1471-2458-12-1012
- 55 Bai J, Wong FW, Bauman A, Mohsin M. Parity and pregnancy outcomes. Am J Obstet Gynecol. 2002;186:274-8. Medline:11854649 doi:10.1067/mob.2002.119639